## **COMMERCIAL LIGHT UTILITY VEHICLES**





#### CONTENTS

THE HISTORY OF YAMAHA GOLF CAR	4 - 5
UMAX <sup>®</sup>	6 - 7
UMAX RALLY <sup>®</sup>	
UMAX RALLY <sup>2+2™</sup>	10 - 11
UMAX COLORS	12 - 13
WHY YAMAHA IS THE EASY CHOICE™	14 - 15
DRIVE <sup>2®</sup> CONCIERGE 4 <sup>®</sup>	16
DRIVE <sup>2</sup> CONCIERGE 6 <sup>®</sup>	17
DRIVE <sup>2</sup> CONCIERGE <sup>®</sup> COLORS	
DRIVE <sup>2</sup> SUPER HAULER	20
YAMAHA GENUINE PARTS AND ACCESSORIES	21 - 39
YAMALUBE® QUALITY CARE PRODUCTS	40 - 44
REFUEL OR RECHARGE	43 - 45
SPECIFICATIONS	46 - 51

## UMAX

# THE EASY CHOICE™ WHEN POWER, PERFORMANCE, **VERSATILITY AND COMFORT MATTER.**

### 1985

6

Shown with optional Yamaha Genuine Accessories.

G-2 MODEL GOLF CAR The first golf car to feature a 4-stroke, overhead valve engine and an injection-molded, plastic front and rear body. G-19 MODEL (ULTIMA) GOLF CAR Our first 48-volt electric golf car featured innovative roll-away safety protection and regenerative braking.

UMBX.

VAMAHA

1996

YDR (THE DRIVE®) PERSONAL TRANSPORTATION VEHICLE The DRIVE was introduced to the world with striking new features designed to radically change people's perception of the golf car.

2006

### 2016

DRIVE<sup>2</sup> GOLF CAR The Drive<sup>2</sup> lineup brought forward all the best features from The DRIVE but also introduced QuieTech EFI—a gas car that's almost as quiet as an electric. Additionally, QuieTech EFI included the first Independent Rear Suspension ever to be found on a golf car.

#### UMAX<sup>®</sup> & UMAX<sup>®</sup> RALLY LIGHT UTILITY VEHICLES The UMAX lineup combined the best features of Yamaha's motorsport legacy to create a game-changing utility vehicle line. Building on that line, the UMAX Rally was added to the family, providing a lifted, pre-accessorized version of the already

2018

uccessful LIMAX

## A HISTORY of **MOVING DREAMS** forward

RELIABILITY

of experience building everything from golf cars to snowmobiles, making Yamaha one of the most recognized and respected brands in the world.

MOTORCYCLES



BOATS

MARINE ENGINES

### 2019

UMAX® RALLY2+2 LIGHT UTILITY VEHICLE Expanding on the innovative UMAX launch, the UMAX Rally<sup>2+2</sup> was added to the lineup featuring lifted suspension, 23" all-terrain tires, Yamaha Genuine wide fender flares, a front brush guard and a standard convertible rear-facing seat for more loved ones or more cargo.

### 2020

MATTE COLORS Having a standout business means driving one of the three new matte colors (Atomic Flame, Mica and Graphite) that reiterate Yamaha's signature quality and innovative edge all while making every job easier to conquer.

With Yamaha, every challenge is an opportunity for adventure. Snowmobiles, generators, scooters, ATVs, personal watercraft vehicles and more. With such a long history of success in a variety of industries, you can trust Yamaha to continue innovating with new technology that creates unforgettable moments in the lives of our customers.



WAVERUNNERS®



ALL-TERRAIN VEHICLES



GENERATORS



SNOWMOBILES



RECREATIONAL VEHICLES



## All the features A HARDWORKING professional could want



With six color options, four-wheel brakes\*, luxurious bucket seats, an under-hood storage compartment, and large 20" tires, all with the quietness of a golf car, you can see the difference when power, performance, versatility, and comfort matter.







EASY ACCESS ENGINE COMPARTMENT

Comfortably reach the engine compartment without having to remove the dump bed.





LUXURIOUS BUCKET SEATS Derived from our award-winning Viking<sup>®</sup> Side-by-Side, you can enjoy a comfortable ride with support that will last your entire work day.





**EASY ONE-HAND** TAILGATE RELEASE **CONVENIENT SIDE-FILL GAS TANK** 

Swiftly open and close the tailgate.

Makes for a quick, efficient fill-up.

#### **EFFORTLESS DUMP BED LOCK**

Easily unlock the dump bed for unloading.



#### LARGER UTILITY BED

Your maintenance team will have more volume than ever before to get the job done with a capacity of 10.4 cu. ft. in our UMAX One. For larger jobs, our UMAX Two has even more capacity with 12.9 cu. ft.

#### **MODERN COLORS**





#### **UNDER-HOOD STORAGE** COMPARTMENT

House all of your necessities in a sizable storage area, designed for convenience and effortless accessibility.





**INNOVATIVE TOP** 

Keep safety a priority with this protective and advanced top layer.



**AUTOMOTIVE-STYLE DASH** Completely redesigned for the modern professional.

9

UMAX RALLY

## All the power of Yamaha **ENGINEERED** into a car



The new UMAX Rally<sup>™</sup> features a lifted suspension, 23" tires wrapped around 12" V-window wheels, and comes complete with a Yamaha Genuine front brush guard and fender flares. Whether it's for a farm, construction site, warehouse, or campus, the UMAX Rally goes where no other Light Utility Vehicle can, making it yet another reason why Yamaha is The Easy Choice.™





#### **UNDER-HOOD STORAGE** COMPARTMENT

House all of your necessities in a sizable storage area, designed for convenience and easy accessibility.





ULTIMATE PROTECTION

Equipped with a Yamaha Genuine Brush Guard, objects large and small don't stand in the way.





**INCREASED GROUND** CLEARANCE

No need to worry about getting stuck with 6" of clearance.

CONVENIENT SIDE-FILL **GAS TANK** 

Makes for a quick, efficient fill-up.

#### **EFFORTLESS DUMP BED**

Swiftly open and close the tailgate and unlock the dump bed with one hand.



#### SIZABLE UTILITY BED

Give your team the cargo space they need to get any job done with the UMAX One (10.4 cu. ft.) or the UMAX Two (12.9 cu. ft.)

#### MODERN COLORS





**GRITTY TIRES** Large 23" all-terrain tires that are ready for any environment.





ELEMENT TOUGH Keep dry through the harshest terrain with Yamaha Genuine fender flares.



**AUTOMOTIVE-STYLE DASH** Completely redesigned for the modern professional.

## Fit everything for the job **RALLY EVERYONE** for a **COMFORTABLE RIDE**



The Saturday itinerary is set: some yard work in the morning, your favorite pizza spot for lunch with friends from out-of-town, and then some hardware store errands before calling it a day. With comfortable convertible seating, plenty of storage, and an edgy design that matches your style, the UMAX Rally<sup>2+2</sup> not only fits your job, but it also fits your life.



The UMAX Rally<sup>2+2</sup> is the ideal travel companion whether you are on the job or spending time with your family. With luxurious bucket seating, under-hood storage, and a spacious basket area perfect for holding shopping bags and groceries, the UMAX Rally<sup>2+2</sup> can get you anywhere you and yours want to go.





INCREASED GROUND CLEARANCE No need to worry about getting stuck with 6" of clearance.



UNDER-HOOD STORAGE COMPARTMENT Designed for convenience and effortless accessibility.



**ELEMENT TOUGH** Keep dry through the harshest terrain with Yamaha Genuine fender flares.



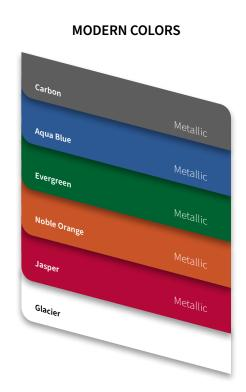
CARRY THE ENTIRE FAMILY, WITH 23" TIRES, FLIP DOWN REAR FACING SEATS, AND A 2" LIFT KIT.



#### FITS YOUR LIFE



**ULTIMATE PROTECTION** Equipped with a Yamaha Genuine Brush Guard, nothing stands in its way.





HOLDS IT ALL Perfect for extra sports equipment, groceries, or valuables.





**CARBON** Metallic **AQUA BLUE** Metallic **EVERGREEN** Metallic



NOBLE ORANGE Metallic **JASPER** Metallic GLACIER

# CUSTOMIZE YOUR UMAX WITH VIBRANT COLORS

GLACIER

# Higher INNOVATION and PERFORMANCE

# DRIVE

Our commercial vehicles deliver it all. From the new and improved automotive-style dash, to the largest seats in the industry, unparalleled versatility and the reliability of a Yamaha-built engine, every feature works together to bring you a car that is intuitively superior.





#### **TWO USB** CONNECTIONS

Built right into the dash to keep you and your passengers charged up and always ready to go.







AUTOMOTIVE-STYLE DASH Comes fully equipped with large dual-sized cup holders, room for more items like snacks and mobile devices, and two USB ports.





**HEADLIGHTS AND TAILLIGHTS** If the sun goes down before the work is done, no worries. All commercial vehicles come with LED headlights and standard taillights.



### LARGEST, MOST COMFORTABLE SEAT IN THE INDUSTRY

Made of pure supple foam bonded to a seamless, durable, vinyl-backed cover. Its polypropylene seat base won't sag, rot, or warp despite daily use and repeat washing.



#### SUPERIOR FRONT SUSPENSION

Fully independent front suspension for maximum performance and comfort.



PADDED STEERING WHEEL Newly redesigned for more comfort and better handling.\*



#### **STORAGE BIN** WITH NO-SLIP MAT

34% larger to keep more valuables in place, and right at hand.



SPACIOUS SWEATER BASKET Ample storage and very easy to clean.



LARGER REAR ACCESS PANEL 382% larger than previous models for ease of maintenance and cleaning.

DRIVE<sup>2</sup> CONCIERGE 4

## Setting a HIGHER STANDARD for COMFORT

Whether you are giving a facility tour to clients or transporting guests around the hotel grounds, our Drive<sup>2</sup> Concierge 4 will always impress even the most discerning passengers. Make their first impression the best one with a smooth, quiet ride, and the widest, most luxuriously comfortable seats in the industry.





customer support and reliability.\*



Our rugged, powder-coated steel handle provides additional comfort and safety for rear seat passengers.



## An **EFFICIENTLY SUPERIOR** passenger car

We've outfitted both our four and six seat Concierge models with a wealth of features to inspire the most enjoyable experiences for your riders. With this car, everyone will know you're delivering the best in the business.



Extra storage under two bench seats means you'll never have to make a second trip. Keep supplies on-hand and safely hidden.

**VAILABLE COLORS** 

Graphite

## MOST COMFORTABLE SEAT IN THE INDUSTRY





ATOMIC FLAME Matte



**GRAPHITE** Matte



**MICA** Matte



**MOONSTONE** Metallic



**ONYX** Metallic



**AQUA BLUE** Metallic



**JASPER** Metallic



**BLUESTONE** Metallic





# REFRESH Your Concierge With Bold Color Options

Fronteriame

GRAPHITE

NICA

MOONSTONE

ONYX

AQUABLUE

INSPER

BLUESTONE

GLACIER

## HARD WORKING and ready to **HAUL ANYTHING**

Whether you're replacing water heaters, or setting up for the day's big event, this extra-large hauler will handle your load. With durable, low-maintenance engineering, and a super-sized aluminum cargo bed, it'll save you more than a few trips, and not to mention headaches.

Featuring 72" x 48" supersized aluminum cargo bed and generous storage space under the front seats.





When it comes to your new Yamaha golf car, using Yamaha Genuine Parts and Accessories ensures they run the same as day one. In fact, the same team of engineers that designed your Yamaha golf car worked hand-in-hand with Yamaha product planners to guarantee our accessories look right, fit right and perform right.

Advanced research and state-of-the-art materials are the keys to making your vehicle look and perform like only a Yamaha can. We continually subject our parts and accessories to stringent testing, specifically designed to evaluate all aspects of functionality, durability and safety, giving you peace of mind from worrying about inferior aftermarket parts.

Whether on the green, out on the farm, across campus, or around the construction site ... Don't Expect It. Demand It!

All Yamaha Gienvine Parts and Accessories have a three-year limited warranty.



MUST HAVE ACCESSORY



## DON'TEXPECTIT. **DEMAND IT!**®

Watch for the "Must Have" logo throughout the catalog. This symbol indicates essential, engineer-picked accessories that are key to building the ultimate Yamaha vehicle.

### PARTS AND ACCESSORIES

#### FUSIONFIT<sup>™</sup> ACCESSORY SYSTEM

### **FUSIONFIT<sup>™</sup> ACCESSORY SYSTEM**

## **EIFUSION**FIT<sup>™</sup>

Yamaha's exclusive FusionFit<sup>™</sup> Bed Attachment Kit is the base that will keep your rakes, shovels, edgers, trimmers, and other long-handled tools always at-the-ready. Our accessory designers and engineers work with our motorsport teams to create precise integrations that guarantee the unique fitment your Yamaha deserves.

Using CAD modeling, FusionFit features meticulous mounting points per unit per accessory that ensures the most accurate installation system possible. FusionFit allows for the tightest tolerances that are unmatched and impossible to replicate with aftermarket products.





#### UMAX FusionFit<sup>™</sup> Bed Attachment Kit

Our FusionFit Bed Attachment Kit will help keep your rakes, shovels, guns, bows, and other long-handled tools always at-the-ready. Yamaha's FusionFit accessory system provides a tool-less design that allows you to "click and go" with only a quarter turn. An integrated padlock slot gives you the option to easily secure your cargo and go. Fits 2019-2020 UMAX One Rally EFI and UMAX Two Rally EFI/AC.

#### J0G-F34A0-V0-00 | \$49.99

NOTE: Requires use of the separately sold ATV TEK V-GRIP™ or ATV TEK FLEXGRIP™ (both are available in singles and doubles). Visit ShopYamaha.com to see all options and pricing.



#### ATV TEK V-GRIP™



The ATV TEK V-GRIP offers a true custom fit for what ever tool you find yourself needing to carry. With effortless installation, unmatched versatility, and a rock solid mounting base, the V-GRIP design isolates recoil and vibration ensuring your tools stay where you put them. Single kit includes (2) grips, (2) mounting bases, (2) rubber snubbers, and all necessary hardware. (Double kits contain double the amount of hardware.) Fits with UMAX FusionFit Bed Attachment.

V-GRIP SINGLE ABA-VFG10-00-00 | \$34.99 V-GRIP DOUBLE

ABA-VFG20-00-00 | \$59.99



FLEXGRIP PRO SINGLE

FLEXGRIP PRO DOUBLE







#### Overhead AM/FM Bluetooth<sup>®</sup> Audio System

Instead of playing music through your cellphone speakers, enjoy your favorite tunes through your Overhead Stereo (with Bluetooth®) that can withstand the harshest conditions, takes up none of your cargo space, and gives you impeccable sound quality. Requires UMAX Sun Top Kit (J0G-K84A0-V0-00)—sold separately. Fits all 2019-2020 UMAX Rally models

#### J0G-H81C0-V0-00 | \$649.99

**PRO TIP!** Easily add aftermarket amplifiers or powered subwoofers through the 4v RCA low-level pre-output.



#### ATV TEK FLEXGRIP™ PRO

The ATV TEK FLEXGRIP PRO provides an additional 16" of side-to-side (8" per side), horizontal adjustment and offers a true, custom fit with increasing rigidity for whatever tool you find yourself needing to carry. Finger-adjustable knobs allow for quick, tool-free adjustments on the fly. Single kit includes (2) grips, (2) mounting bases, (2) rubber snubbers, and all necessary hardware. (Double kits contain double the amount of hardware.) Fits with UMAX FusionFit Bed Attachment.

ABA-FFG10-00-00 | \$39.99 ABA-FFG20-00-00 | \$69.99

### **AUDIO**

#### **COVERS**

#### UMAX Storage Cover

Guard your UMAX from the elements during storage. We teamed up with Classic Accessories® to create the best storage cover tailored to perfectly fit your new UMAX. Fits 2019-2020 UMAX Rally models.

#### J0G-F81A0-V0-00 | \$199.99

**PRO TIP!** The Storage Cover is non-branded so you can easily use it across most stock utility vehicles (fits universal 2-passenger utility vehicle size 125" L x 52" W x 68" H).

#### GOLF



#### *Clip-On Information Card Holder*

Promote your course activities on this Clip-On Information Card Holder with incomparable strength that easily stands up to everyday use in any temperature. Universal fit for most golf cars.

JW8-F16L0-V0-00 (QTY. 10\*) | \$24.99

\*Dealer order pack quantities shown—available individually from your dealer.



Stay refreshed throughout the day with our re-engineered and innovative insulated beverage cooler. Rigorously tested to outperform other coolers, this addition would make the perfect companion to your Yamaha. Fits all 2016-2020 Drive<sup>2</sup> Concierge 4/6 models.

GCA-J0B32-00-00 | \$99.99

#### LIGHTING AND ELECTRICAL



12v Accessory Plug and Receptacle Kit

Never be without power again with this corrosion-resistant, water-resistant, marine-grade constructed 12v Accessory Plug and Receptacle Kit. Universal fit. Requires installation.

COMPLETE KIT ATV-12VPK-00-KT | \$44.99

12v ACCESSORY PLUG ONLY DBY-ACC56-00-85 | \$17.99

12v ACCESSORY RECEPTACLE ONLY ATV-12VPC-00-RC | \$21.99

**NOTE:** Can be installed from the front using the included mounting plate,

or from the rear using the locking ring.



These 1.5" clamps allow you to rigidly mount additional accessories or lighting, like the Bullet Accessory Lights (flood pattern (2HC-H4104-L0-00) and spot pattern (2HC-H4104-V0-00) are sold separately). Sold in pairs. Fits all 2019-2020 UMAX Rally models.

2HC-F34A0-V0-00 | \$51.99

#### HomeLink<sup>®</sup> Wireless Control System

We teamed up with Gentex®, the world's most widely trusted and used vehicle-based wireless remote control system, to bring you this two-button HomeLink<sup>®</sup> Wireless Control System—the ultimate user-friendly way to connect your UMAX to your home. Fits most golf cars, ATVs, Side-by-Sides, on-road and off-road motorcycles, marine, auto, commercial, and RV models.

GCA-JC017-00-KT | \$149.99



USB Charge Socket (Set)

Allow players to conveniently charge devices on both sides of the vehicle, a win-win for drivers and passengers. Each USB socket can be easily installed in various locations on the UMAX. Fits all 2019- UMAX Rally models.

ELECTRIC CARS GCA-J0C70-00-00 | \$109.99 GAS CARS

GCA-J0A70-00-00 | \$85.99

NOTE: Both electric and gas models include necessary voltage regulator. Uses factory mounts and plug-and-play harness. Requires fuse, sold separately.

#### LIGHTING AND ELECTRICAL



#### Multi-function Meter Kit

Easily gauge the time, your speed, accumulated run-time, distances, and more with our multi-function meter kit that will keep your essential info at-the-ready as you drive.

FITS ALL 2019- UMAX RALLY MODELS J0G-H35H0-V0-00 \$159.99

Add the luxury of a Waterproof USB Dual Charge Port to your utility car, boat, ATV, Side-by-Side, motorcycle, or even automobile. The USB charge port uses the same mounting hole and connectors as the DC receptacle, making upgrading to USB a snap. Universal fit for most golf cars, boats, Side-by-Sides, and other 12-volt applications.

GCA-JW970-00-00 | \$22.99

#### LIGHTING AND ELECTRICAL

## THE NEXT GENERATION **OF LIGHT KITS**

The UMAX Premium Light Upgrade Kit and the UMAX Ultra-Premium Light Upgrade Kit will safely light your path and keep others informed about your travels. Both Premium and Ultra-Premium Light Upgrade Kits include Yamaha's exclusive new plug-and-play wiring harness that is fully expandable for further upgrades, such as turn signal indicators, side markers, and center high-mount stop/tail/turn lights.

- Plug-and-play installation
- Harness is weather-tight with sealed connectors
- Turn signal stalk incorporates the headlight off-low-high beam selector knob
- Adds high-beam functionality to factory LED headlights
- Turn signal handle integrated horn button
- Includes Yamaha's exclusive LED taillights (J0G-H4503-V0-00)
- All Yamaha Upgrade Light Kits include all necessary mounting hardware and detailed instructions with pictures
- Fits all UMAX Rally models



#### Features a plug-and-play upgradeable premium harness, all new phosphor coated chip-on-board (COB) module that features full-power flashing amber LED front turn signals, the all-new basic amber LED front turn signal chipon-board (COB) module, LED taillight and brake lights, front and rear LED turn signals, 4-way flasher, horn, and side reflex reflectors. Includes Yamaha's exclusive, automotive-style, premium turn signal stalk that incorporates the headlight on/off switch, turn signal handle, and integrated horn button.

**J0G-H43C0-T0-00** | \$499.99



Features everything from the Premium Kit, in addition to the all-new waterproof/dustproof premium white LED accent/amber LED front turn signal chip-on-board (COB) module with clear lens assembly.

**J0G-H43G0-V0-00** | \$629.99



Features a plug-and-play upgradeable premium harness, all new phosphor coated chip-on-board (COB) module that features full-power flashing amber LED front turn signals, the all-new basic amber LED front turn signal chip-on-board (COB) module, 20-diode LED taillight and brake lights, front and rear LED turn signals, 4-way flasher, horn, and side reflex reflectors. Includes Yamaha's exclusive, automotive-style, premium turn signal stalk that incorporates the headlight on/off switch, turn signal handle, and integrated horn button.

2017- CONCIERGE 4/6 AND SUPER HAULER WITH MODEL CODE JOE GCA-J0D12-01-PT | \$479.99

2017- CONCIERGE 4/6 AND SUPER HAULER WITH MODEL CODE JOD GCA-J0D12-01-PT | \$479.99

Upgrad

	PREMIUM		ULTRA-PREMIUM		
Model Type	PTVA PTVE		PTVA	PTVE	
Model Code	J0D PTV QuieTech EFI	J0E PTV PowerTech AC	J0D PTV QuieTech EFI J0E PTV PowerTe		
de Light Kit Part Number	GCA-J0D12-00-PT	GCA-J0E12-00-PT	GCA-J0D12-00-UP		
Upgrade Light Kit Name	DR2PTV EFI J0D PREMIUM UPG KIT	DR2PTV AC J0E PREMIUM UPG KIT	DR2PTV EFI JOD/AC J0E ULT-PRM UPG KIT		
Harness	Included		Included		
Tail / Brake Light	20 - LED		Sequential 26 - LED		
4-Way Flasher	Included		Included		
Rear LED Turn Signals	Included		Included		
Front Turn Signals	Basic COB LED Amber		Premium LED Amber with Accent Light		
Relay Harness	-		Included		
Driver Harness	-		Included		
Side Reflectors	Included		Included		

#### Looking for Fleet light kits? Visit www.shopyamaha.com

### LIGHTING AND ELECTRICAL

Features everything from the Premium Kit, in addition to the all-new waterproof/dustproof premium white LED accent/amber LED front turn signal chip-on-board (COB) module with clear lens assembly\*, as well as the all-new 26-LED sequential stop-tail-turn rear lights.

2017- CONCIERGE 4/6 AND SUPER HAULER (FITS BOTH JOE AND JOD MODEL CODES) GCA-J0D12-00-UP | \$599.99

#### LIGHTING AND ELECTRICAL



UMAX Headlight High/Low Switch

Add the option to switch between high or low-beam front LED headlight with our Headlight High/Low Switch. With easy plug-and-play installation in the front dash panel, it will seamlessly match the factory headlight on/off switch. Fits 2019-2020 UMAX Rally models.

#### J0G-H25A0-V0-00 | \$21.99

**NOTE:** Will not work with Premium or Ultra-Premium Light Upgrade Kits.



#### Bullet Accessory Lights

Make visibility easier with these 2.5" accessory lights that make an invaluable addition when your headlights can't reach. Our 10w LEDs shine an extremely bright beam while drawing very little power. Their compact size makes them versatile and allows you to mount them to almost anywhere on your Yamaha. Universal fit for most golf cars.

FLOOD

2HC-H4104-L0-00 | \$249.99 SPOT

2HC-H4104-V0-00 \$249.99

NOTE: Accessory Mount Clamps (2HC-F34A0-V0-00) required for installation on Support Sunroof Top or Front Brush Guards, all sold separately.



Give your UMAX an intimidatingly gritty edge that'll make a statement wherever you go. Easily connects to factory headlight for plug-and-play wiring. Fits all 2019-2020 UMAX Rally models.

J0G-H4104-V0-00 | \$89.99

**NOTE:** Trimming of front grill required for installation.



#### Backlit Yamaha Logo Light

Add this Backlit Yamaha Logo Light anywhere from the front cowl of your DRIVE or Drive<sup>2</sup> to your Wolverine or Viking<sup>®</sup> and even your truck or family car. (Plug-and-play installation on Drive<sup>2</sup> PTV and Fleet models with Yamaha Genuine upgrade light kits.)

FITS ANY VEHICLE WITH A 12V DC POWER SOURCE GCA-J0B17-00-00 | \$69.99

FITS 2017- CONCIERGE 4/6 AND SUPER HAULER MODELS GCA-J0D17-00-00 (QTY. 100) | \$84.99 GCA-J0D17-00-PC (QTY. 1) | \$94.99



UMAX Front Brush Guards

Venture on and off the trail with the added protection of one of our front brush guards that seamlessly integrates with the front profile of your UMAX. Additionally, protect the bold look of the grill, hood, and cowl longer. Fits all 2019-2020 UMAX Rally models.

SPORT FRONT BRUSH GUARD J0G-F85F0-V0-00 | \$176.99

UTILITY FRONT BRUSH GUARD J0G-F85F0-A0-00 | \$319.99

UTILITY FRONT BRUSH GUARD WITH HEADLIGHT PROTECTION J0G-F85F0-B0-00 | \$399.99

PRO TIP! For even more protection from brush and debris, add the Rear Tubular Brush Guard (JOG-F85F0-S0-00) and Side Steps (JOG-F11E0-V0-00), both sold separately.



Give your UMAX's rear panels the ultimate protection from damage and debris while enhancing its rugged appeal. Fits 2019-2020 UMAX One Rally EFI models.

SHEET BRUSH GUARD J0G-F85F0-T0-00 \$199.99

TUBULAR BRUSH GUARD J0G-F85F0-S0-00 \$184.99 (INSET)

**PRO TIP!** Get all-around protection by adding the Front Brush Guard (J0G-F85F0-V0-00), sold separately.

### PROTECTION

Keep your cargo bed in "fresh out of the box" condition with our wear-resistant, durable Cargo Bed Mat. Made from a proprietary 10mm-thick, reinforced, engineered rubber that slows bed wear as it reduces noise and resonance when transporting cargo. Also, the mat's rough-and-tough styling perfectly matches your UMAX's look while the aggressive lug pattern helps prevent cargo from sliding. Fits 2019-2020 UMAX Rally One EFI and UMAX Rally Two EFI/AC models.

#### J0G-F7302-V0-00 | \$119.99

NOTE: Fits UMAX Two models as is. Cutting of mat required to fit UMAX One EFI models.

#### PROTECTION



Tackle rugged terrain with confidence after installing our Rear Arm Skid Plate to help guard against large rocks and other obstructive debris from harming your transaxle—all while perfecting your UMAX's tough styling. Fits all 2019-2020 UMAX Rally models.

J0G-F21A0-V0-00 | \$29.99



Protect the front end and headlights while adding a little rugged flair with this front brush guard that's designed to seamlessly integrate with the front profile all while creating a tough, aggressive look. Fits 2016-2020 Drive<sup>2</sup> Concierge 4/6 and Drive<sup>2</sup> Super Hauler models.

GCA-J2G67-00-00 | \$139.99



Guard yourself and your UMAX even more with our wide, off-road, four-piece fender flare kit designed and engineered to perfectly match your Yamaha in every way. Doubles as the ideal complement to the 23" x 11" turf tires. Fits all 2019-2020 UMAX Rally Models.

deFender (Wide)

J0G-F15E0-T0-00 | \$199.99

deFender Jr. (Narrow)(Inset)

J0G-F15E0-V0-00 | \$149.99

NOTE: Use of 23" tall tires requires 20mm lift.



Sporty styling adds an aggressive, tough look and feel while adding an extra level of protection from mud and water. Fender flares are made from a durable, injection-molded polypropylene, UV-resistant material. Fits all Drive<sup>2</sup> models including 2016-2020 Drive<sup>2</sup> Concierge 4/6 and Drive<sup>2</sup> Super Hauler models.

GCA-J2G56-00-00 \$109.99





### SERVICE

#### BFS™ Battery Watering System

Maximize the battery life of your Yamaha by using the BFS™ Battery Watering System that'll make routine maintenance a breeze. Low water levels in lead acid batteries are the primary cause of shortened battery life. Using a watering system saves time and money by filling the batteries simultaneously, providing a safer environment by reducing operators' exposure to battery acid. This accessory also improves battery life and overall performance. Fits 2019-2020 UMAX Two Rally AC, 2019-2020 UMAX Rally 2+2 AC, 2016-2020 Drive<sup>2</sup> Concierge 4/6 AC, and Drive<sup>2</sup> Super Hauler AC models.

#### SIX 8-VOLT TROJAN T875 GCA-JW286-30-00 | \$159.99

EIGHT 6-VOLT TROJAN T105 GCA-JW286-40-00 | \$159.99

NOTE: Requires Gravity Tank (GCA-JW286-00-23), sold separately.



#### Deionizer

Increase your Yamaha's battery life and run time by using our Deionizer system—a cost-effective, effortless way to purify the water used for battery watering. Prevent the build-up of impurities over time with this simple addition to your routine service, and it'll make a substantial impact on your battery life. For use with Pro-Fill® by Flow-Rite® Regulated Hose Supply (sold separately).

1 DEIONIZER JN6-DEION-IZ-ER | \$469.99

2 REPLACEMENT PARTS - 600 REPLACEMENT CARTRIDGE JN6-DEION-RP-LC | \$169.99

#### **SERVICE**

#### Vinyl/Suede Combination Steering Wheel Kit

Step up your steering game with our premium suede wrapped/perforated vinyl wheel with a contoured grip for the ultimate comfort and performance. Fits all 2019- UMAX Rally models and 2016-2020 Drive<sup>2</sup> Concierge 4/6 and Drive<sup>2</sup> Super Hauler models.

GCA-J0E83-00-LT | \$139.99



#### BFS™ Gravity Tank

Use the BFS™ Gravity Tank to add water to your Battery Watering System (GCA-JW286-30-00 or GCA-JW286-40-00)sold separately—using the power of gravity versus manually pumping the water into the system. For use on BFS™ by Battery Watering Technologies systems.

#### GCA-JW286-00-23 | \$63.99

**NOTE:** No Deionizer needed with this.



#### Pro-Fill<sup>®</sup> Regulated Water Supply Hose

If you plan to use your Battery Watering System (GCA-JW286-30-00)—sold separately —to fill multiple golf cars in a quick succession, our Pro-Fill® Regulated Water Supply Hose is the perfect solution. For use with Pro-Fill® by Flow-Rite® or Trojan® HydroLink<sup>®</sup> watering systems.

#### GCA-JW281-00-00 \$134.99

**NOTE:** No Deionizer needed with this.



Pro-Fill<sup>®</sup> Hand Pump

Manually add water to your Battery Watering System (GCA-JW286-30-00)—sold separately—with this Pro-Fill® Hand Pump. For use with Pro-Fill® by Flow-Rite® or Trojan® HydroLink® watering systems.

GCAJW285-00-00 | \$36.99

**NOTE:** No Deionizer needed with this.

#### **STEERING WHEELS**



Experience the Suede Series. This Yamaha-exclusive series offers each driver a premium wheel that is suede-wrapped, hand-stitched with custom-color thread, and finished with a contoured grip for the ultimate comfort and performance. Fits all 2016-2020 UMAX Rally models as well as the 2016-2020 Drive<sup>2</sup> Concierge 4/6 and Drive<sup>2</sup> Super Hauler models.

<b>1</b> Gray	GCA-J0E83-00-GY   \$132.99
2 Black	GCA-J0E83-00-BK   \$132.99
3 Black with Beige Top Marker	GCA-J0E83-00-BG   \$132.99

\*All steering wheels come with steering wheels, steering wheel adapter, hub, center cap with Yamaha emblem, all hardware, and detailed instructions.




#### Formula Steering Wheel Kits

Give your Yamaha that custom racer edge with our Formula Steering Wheel Kits that have formula-one-inspired, styled wheels with complete step-by-step instructions for easy installation. Fits all 2016-2020 UMAX Rally models and 2016-2020 Drive<sup>2</sup> Concierge 4/6 and Drive<sup>2</sup> Super Hauler models.

1 Formula J Sport Wheel Kit
2 Formula GT Wheel Kit
Steering Wheel Installation Kit Only (includes black aluminum hub and mounting

\*All steering wheels come with steering wheels, steering wheel adapter, hub, center cap with Yamaha emblem, all hardware, and detailed instructions.



### **STEERING WHEELS**

GCA-JW883-00-KT | \$149.99 GCA-JW883-10-KT | \$160.99 ng bolts).... GCA-JW883-00-10 | \$39.99

### **STORAGE**

#### UMAX Cargo Bed Box

You've got a long workday planned. Leave none of your essentials behind with our heavy-duty, durable cargo box that doubles as a non-insulated cooler featuring an integrated drain plug. You'll enjoy easy installation and optimum capacity while matching your UMAX's uniquely rugged style. Fits 2019-2020 UMAX One Rally EFI and UMAX Two Rally EFI/AC models.

J0G-F83P0-V0-00 | \$399.99



#### TOPS



Guard yourself against the sun's glare, hanging brush, and other elements with the only sun top designed to completely match your UMAX in style and durability. Fits 2019-2020 UMAX One/Two Rally models.

J0G-K84A0-V0-00 | \$469.99

### **TRIMS AND ACCENTS**



#### Explorer Mirror by Assault Industries™

Expanding from the success of Yamaha's Assault Bomber Mirrors, we collaborated with Assault Industries™ to provide a mirror solution for all applications. This Explorer Mirror by Assault Industries<sup>™</sup> was designed for the outdoor adventure seeker! These mirrors feature the greatest range of visibility. The housing is made from high-impact polymer for lightness and durability. Clamps below—sold separately—required for installation. Fits all 2019-2020 UMAX Rally models.

#### ACC-MIREX-00-BK | \$179.99

**NOTE:** Requires Mounting Clamps by Assault Industries<sup>™</sup> sold separately.



#### Mounting Clamps by Assault Industries<sup>™</sup>

Use these simple-to-install, rugged military-grade constructed Mounting Clamps that have a fade-resistant e-coat black finish and is machined from 6061-T6 billet aluminum. Universal fit for round tube roof supports, pillars, or brush guards.

ACC-CLAMP-15-01 (1.5")   \$49.99
ACC-CLAMP-17-51 (1.75")   \$49.99
ACC-CLAMP-20-01 (2.0") \$49.99



\_\_\_\_

#### WEATHER PROTECTION



#### UMAX Windshields

Completely redesigned and re-engineered to be the best in the industry. Made from polycarbonate for higher impact resistance, greater tensile, and more flexural strength and UV-resistance. The fold-down windshield has a flexible, industry-first mechanical hinge that has a chemically-bonded weld for superior strength. Press-in rubber latches for the top grip and bottom grip clips provide a more secure, yet quiet fit—and is effortless to store in the folded position. Fits all 2019-2020 UMAX Rally models.

One-piece Clear	J0G-K7200-V0-00   \$149.99
One-piece Tinted	JOG-K7200-T0-00   \$159.99 (NOT SHOWN)
Hinged Clear	J0G-K7200-S0-00   \$179.99
Hinged Tinted	J0G-K7200-R0-00   \$199.99 (NOT SHOWN)



#### Heated Seat Cover

Experience the epitome of comfort during wintry weather with our renowned Viking® Side-by-Side model's Heated Seat Covers. Fits all 2020 UMAX models. Each cover is sold separately and requires a separately sold 12v Receptacle (ATV-12VPC-00-RC).

#### 2PG-F470B-T0-00 \$149.99

**NOTE:** The Heated Seat Cover is from Yamaha's Viking<sup>®</sup> utility Side-by-Side that includes three seats. When ordering for your UMAX, the set will include one seat bottom cover, one seat back cover, and one headrest cover.



#### Yamaha Golf Car Windshields

Completely redesigned and re-engineered to be the best in the industry, these Yamaha windshields are made from polycarbonate for higher impact-resistance, greater tensile, flexural strength, and more UV-resistance.

The fold-down windshield has a flexible, mechanical hinge made with a chemically-bonded weld for superior strength. Press-in rubber latches for the top and bottom grip clips provide a more secure and quiet fit, making it effortless to store in the folded position. Fits all 2016-2020 Drive<sup>2</sup> Concierge 4/6 and Drive<sup>2</sup> Super Hauler models.

1 One-piece Clear J0B-K7200-01-00	\$144.9
2 One-piece Tinted J0B-K7200-11-00	\$154.9
3 Hinged Tinted J0B-K7200-34-00	\$164.9



#### Drive<sup>2</sup> Three-Sided Enclosure

This three-sided taupe enclosure perfectly complements the Club Pro Products® Cabana Golf Bag. Install in as little as five minutes with a patented extrusion system. The back panel allows access to the sweater basket. The cover disappears into a zippered sleeve when not in use. Fits 2016-2020 Drive<sup>2</sup> Concierge 4/6 and Drive<sup>2</sup> Super Hauler models.

Black	.GCA-J0A63-00-BK	\$379.99
Taupe	.GCA-J0A63-00-00	\$379.99

NOTE: Will not work with Yamaha golf car polycarbonate windshields with mechanical hinges.

### WEATHER PROTECTION





Our UV- and mildew/mold-resistant over-the-top enclosure is quick and easy to install thanks to a trackless design so you can seamlessly move it from car to car without hassle. Also features heat-welded seams and heavyduty, marine-grade, 1300D vinyl or marine-grade, 600D, 100% solution-dyed polyester fabric along with hook-and-loop straps for high-level security. Fits 2016-2020 Drive<sup>2</sup> Concierge 4/6 and Drive<sup>2</sup> Super Hauler models.

Fabric – TaupeGCA-J0A65-00-SD	\$559.99
Vinyl - White GCA-J0A65-00-00	\$519.99
Acrylic - Linen GCA-J0A65-00-LN	\$625.99

#### WHEELS AND TIRES



#### 10" 14-Spoke P-Series Alloy Wheel

Elevate your Yamaha's style with our 10" 14-spoke wheel assembly featuring the Kenda Loadstar tire, a direct replacement to the OEM tire. Enjoy a plush ride with the larger sidewall tire combined with the legendary P-Series alloy wheel by Wheel Mate Products. Sold Individually. Fits 2016-2020 Drive<sup>2</sup> Concierge 4/6 and Drive<sup>2</sup> Super Hauler models.

Silver ...GCA-J0E51-10-SL | \$189.99



#### 10" Casino Alloy Wheel Assembly

Dress up your Yamaha with our 10" Casino Alloy Wheel and Kenda Loadstar 205/65-10 DOT tire that daringly mixes stunning angles with finesse. Wheel assembly includes chrome center cap with Yamaha emblem, chrome lug nuts, chrome valve stem cover and cap. Fits 2016-2020 Drive<sup>2</sup> Concierge 4/6 and Drive<sup>2</sup> Super Hauler models.

..GCA-JC352-00-SL | \$189.99 Silver. ...GCA-JC352-00-BK | \$189.99 (NOT SHOWN) Black Machined.



10" 12-Spoke J-Series Alloy Wheel Assembly

Give your Yamaha a classic edge with the 12-spoke J-Series direct replacement Alloy Wheel and Kenda Loadstar 205/65-10 DOT tire. Wheel assembly includes chrome center cap with Yamaha emblem, chrome lug nuts, chome valve stem cover and cap. Fits 2016-2020 Drive<sup>2</sup> Concierge 4/6 and Drive<sup>2</sup> Super Hauler models.

1 Silver	GCA-J0E51-00-SL	\$189.99
2 Black Machine	GCA-J0E51-00-BM	\$189.99
3 Gold Machine	GCA-J0E51-00-GD	\$189.99
4 Satin Black	GCA-J0E51-00-SB	\$189.99 (NOT SHO



Make going off-trail a breeze with this 12-Spoke J-Series All-Terrain, Alloy Wheel and Carlisle All-Trail II 20 x 10 x 10 all-terrain knobby tire that will enhance your Yamaha's traction and add to its ready-to-rumble appearance. Wheel assembly includes chrome center cap with Yamaha emblem, chrome lug nuts, chome valve stem cover and cap. Fits 2016-2020 Drive<sup>2</sup> Concierge 4/6 and Drive<sup>2</sup> Super Hauler models.

1 Silver	GCA-J2G51-00-SL	\$215.99
2 Black Machine	GCA-J2G51-00-BM	\$215.99
3 Gold Machine	GCA-J0E51-00-GD	\$189.99
4 All-Satin Black	GCA-J2G51-00-SB	\$215.99 (NOT SHOWN



#### 12" 16-Spoke V-Series Radial Alloy Wheel Assembly

V-Series alloy wheel assembly features the Kenda Kruizer KR20A tire, the golf car industry's first true automotive steel-belted radial design tire specifically designed for Low Speed (LSV) and Personal Transportation Vehicles (PTV) that are approved to be used on golf courses and in golf course communities. Combined with the all-new V-Series alloy wheel by Wheel Mate Products for the ultimate driving experience. Fits 2016-2020 Drive<sup>2</sup> Concierge 4/6 and Drive<sup>2</sup> Super Hauler models.

1 Black Machine	GCA-J0D52-2L-BM (Driver Side)   GCA-J0D52-2R-BM (Passenger Side	2)	\$229.99
2 Silver Machine	GCA-J0D52-2L-SL(Driver Side)   GCA-J0D52-2R-SL(Passenger Side	e)	\$229.99
<b>3</b> Bronze	GCA-J0D52-2L-BZ(Driver Side)   GCA-J0D52-2R-BZ(Passenger Side	:)	\$229.99
4 Gunmetal	GCA-J0D52-2L-GM (Driver Side)   GCA-J0D52-2R-GM (Passenger Side	2)	\$229.99

### WHEELS AND TIRES



## YAMALUBE<sup>®</sup> PERFECT PROTECTION Vamaluha Quality Care Dreducts Yamalube Quality Care Products



#### For the Right Protection, the Pros Know Where to Go

UMAXs work hard all day. You need protection that does too. Make sure your Yamaha is always up for he task with high-quality Yamalube Quality Care Products.

#### **Better For Your Yamaha**

Protect your Yamaha from the wear and tear of nearly continuous use with Yamalube 10W-30 All-purpose Golf Car oil. It includes high-quality mineral base stocks and provides incredible film strength.

#### **Better Lubrication**

At Yamaha, we have stringent lubrication standards for all of our vehicles—and other off-the-shelf oils just aren't up to par. That's why we created our own. Our factory-approved engine oils include unparalleled mineral base stocks and technologically superior additives, providing excellent protection that matches your engine's demand.

#### **Better Protection**

Yamalube Performance All-purpose Golf Car oil is available in the precise multi-grade viscosity recommended for your four-stroke Yamaha, and meets or exceeds all industry standards.



Creates a non-conductive shield on surfaces that are exposed to the elements and provides extreme rust and corrosion protection, preserving metal components and electrical connections from moisture.

12 OZ. CAN ACC-YAMSH-LD-00 (QTY. 12\*) | \$9.49





#### YamaClean<sup>®</sup> Vinyl Dressing

This one-step formula restores and protects vinyl, rubber, plastics, and leather. When dry, it leaves a transparent and water-repellent gloss coating that isn't slippery. Its UV protection also helps to prevent drying and cracking.

32 OZ. BOTTLE ACC-YAMAC-VN-DR (QTY. 12\*) | \$13.99 grease, and bugs from most surfaces. 32 OZ. BOTTLE

ACC-YAMAC-PW-SP (QTY. 12\*) | \$9.95

1 GAL BOTTLE ACC-YAMAC-PW-GL (QTY. 4\*) | \$29.95

### **QUALITY CARE AND MAINTENANCE PRODUCTS**



A high-quality plastic coating that helps maintain the color and surface finish of plastic for that elusive factory-finish look. The unique comfort tip gives an even spray on components to be treated. Once applied, wipe off with a clean, dry, cloth. Can also be left wet to help inhibit adhesion of mud and dirt for easy cleanup. Ideal for use on motocross and off-road motorcycles, ATVs, Side-by-Sides, and any other vehicles where plastic components are used.

10 OZ. CAN ACC-YAMAC-OA-TC (QTY. 12\*) | \$8.99

#### YamaClean<sup>®</sup> Pro-Wash Spray

YamaClean Pro-Wash Spray is biodegradable vehicle spray wash that removes grime and soil. Rinses clean and helps keep your vehicle looking new. The most effective way to remove grime,



This quick detailer will restore a lustrous shine to paint, chrome, glass, and smooth plastics like visors, windshields, and gauges. Gives textured plastics, rubber, and vinyl a beautiful satin finish. Anti-static properties repel dust and dirt to keep that shine.

14 OZ. CAN ACC-SPRAY-PL-SH (QTY. 12\*) | \$6.99



**TUNE-UP KITS** 

# **YAMALUBE**®


## Others simply follow industry standards. **WE PREFER TO SET THEM.**

In the early 1960s Yamaha's vehicles were dominating the motorsport game with top performance, but the quality lubrication required to foster that performance didn't exist—essentially stifling the peak potential of Yamaha machines. Leo Lake, the National Service Manager for then Yamaha International Corporation, noticed and took action.

In 1967, after testing hundreds of lubrication combinations, Leo developed a blend that became the iconic Yamalube brand the world knows today.

Yamaha now warrants the use of Yamalube in all of its engines with the Yamalube Advantage<sup>™</sup> engine lubrication limited warranty, covering 20 years or 5,000 hours or 100,000 miles (whichever comes first).

To date, Yamalube remains the only oil built around the stringent demands, operating characteristics, and applications of not only Yamaha engines, but all powersport engines. With over 50 years of success, we still strive to make the best even better.





### **PERFORMANCE IN A BOTTLE**

Reliability, dependability, and peace of mind. That's what you'll experience with Yamalube Advantage.

#### Register your new Yamaha:

- At the same time as your purchase
- Before your first scheduled maintenance
- At your first scheduled maintenance

**PRO TIP!** Schedule your first maintenance when you purchase your new Yamaha. (One less thing to worry about).

Qualifying Yamalube Oil: 10W-30 YAMALUBE FOR GOLF CARS LUB-10W30-GG-12

Qualifying Yamalube Oil Change Kits: YAMALUBE UMAX TUNE-UP KIT LUB-GCUMX-MT-KT YAMALUBE DRIVE<sup>2</sup> TUNE-UP KIT LUB-GCDR2-MT-KT









Prevent fuel system corrosion, improve performance, and extend the life of your Yamaha by using Fuel Med RX. Routine use will fight back phase separation, moisture damage, dissolve gum, and varnish in your carburetion system—all while extending spark plug life. Universal fit.

3.2 OZ. BOTTLE (BLENDED) ACC-FUELM-RX-04 (QTY. 48\*) | \$1.95

16 OZ. BOTTLE (CONCENTRATED; CHAMBERED BOTTLE FOR EASY MEASURING) ACC-FUELM-RX-16 (QTY. 12\*) | \$5.99

**NOTE:** Use continuous treat rate if in-season fuel will sit in a tank for more than seven days. The storage treat rate keeps fuel fresh for up to one year.

Visit yamalubeadvantage.com for complete terms and conditions. Subject to customer's compliance with all program requirements. \*\* As specified in the applicable owner's manual there's an allowance of 10% over the mileage interval, hours of operation interval, or time interval provided.

### **TUNE-UP KITS**

#### Yamalube® UMAX Tune-Up Kit

Think your UMAX wants the same oil as a minivan? Give it the care only the most rugged utility car on the market deserves: Yamalube (an oil kit specifically crafted to support the UMAX's performance, power, and versatility). Fits all 2020 UMAX EFI models.

#### CONTAINS:

- Yamalube 10W-30 Mineral Oil (37.2 oz.)
- Genuine Yamaha Air Filter (Qty. 1)
- Genuine Yamaha Pre-Air Filter (Qty. 1)
- NGK<sup>®</sup> Spark Plug (Qty. 1)
- Drain Plug Gasket (Qty. 1)

LUB-GCUMX-MT-KT | \$51.99

#### Yamalube<sup>®</sup> Drive<sup>2</sup> Tune-Up Kit

Peak performance in a kit is what you'll be giving your Drive<sup>2</sup> with the Yamalube Drive<sup>2</sup> Tune-Up Kit. Keep your Yamaha at its best, longer. Fits 2016-2020 Drive<sup>2</sup> EFI models.

#### CONTAINS:

- Yamalube 10W-30 Mineral Oil (1 Qts.)
- Genuine Yamaha Air Filter (Qty. 1)
- Genuine Yamaha Pre-Air Filter (Qty. 1)
- NGK<sup>®</sup> Spark Plug (Qty. 1)
- Drain Plug Gasket (Qty. 1)

#### LUB-GCDR2-MT-KT | \$45.99



#### Engine Med RX

Empower your golf car with superior carbon deposit control, cleaning injectors, carburetors, intake valves and ports, and combustion chambers. Also protects fuel system metals from ethanol sulfate salt corrosion. Add it atevery fill up to avoid unnecessary engine repairs due to poor quality gasand to keep your engine clean and running efficiently. Universal fit.

3.2 OZ. BOTTLE (BLENDED) ACC-ENGIN-RX-04 (QTY. 48\*) | \$2.49

16 OZ. BOTTLE (CONCENTRATED; CHAMBERED BOTTLE FOR EASY MEASURING) ACC-ENGIN-RX-16 (QTY. 12\*) | \$23.99

**TUNE-UP KITS** 

With our quiet gas cars boasting a 261-mile range and our electric cars wielding an industry-leading 6.5 horsepower motor:

## OUR ONLY QUESTION FOR YOU IS Refuel or recharge?

GAS



The new QuieTech EFI boasts the lowest decibel output of any gas car and features the industry's first-ever Independent Rear Suspension on a golf car. This unprecedented combination ensures your players experience a luxuriously quiet ride. At 45 MPG and less hydrocarbon emissions than the competition, we think you'll agree that choosing QuieTech EFI is the most sound business decision you could make for your golf course.

- Yamaha exclusive QuieTech EFI technology
- Independent Rear Suspension (IRS)
- Industry-leading fuel economy
- + 12.8% more miles to the gallon over the competition—45  ${\rm MPG}^{(1)}$
- Yamaha-built engine, designed and built for durability
- Fewest emissions and up to 76% fewer pollutants than the competitors
- All Yamaha Golf Cars are proudly built in Newnan, Georgia



#### ELECTRIC



Our new electric vehicles put the power in PowerTech AC. Prepare yourself for an energy efficient, electric solution that features smooth acceleration and unrivaled hill-climbing abilities like you've never experienced before. Our electric cars make battery power synonymous with horsepower, while giving you and yours a silky smooth ride every time.

- PowerTech AC Electric Drive
- Toyota Industries-built motor controller unit
- Reliability and proven performance
- Cradle-smooth rear suspension system
- Equipped with industry-leading Trojan T-875 batteries
- Best hill-climbing ability
- Yamaha-built charger
- All Yamaha Golf Cars are proudly built in Newnan, Georgia





<sup>(1)</sup>Independent laboratory testing in a fleet environment by Transportation Research Center, Inc. 2015, on model year 2016 cars.



#### **UMAX ONE RALLY EFI**

#### DIMENSIONS

OVERALL LENGTH	114.6 in (291.2 cm)
OVERALL HEIGHT (NO SUN TOP)	50.70 in (128.8cm)
OVERALL HEIGHT (WITH SUN TOP)	74.02 in (188 cm)
OVERALL WIDTH	53.54 in (136cm)
WHEELBASE	66.3 in (168.3 cm)
FRONT WHEEL TREAD	40.9 in (104.0 cm)
REAR WHEEL TREAD	41.3 in (104.8 cm)
MINIMUM GROUND CLEARANCE	6.0 in (15.2 cm)
DRY WEIGHT (WITH SUN TOP)	999.8 lb (453.5 kg)

#### GENERAL

FUEL TANK CAPACITY	5.2 US GAL (20 LITERS)
TIRE SIZE	23x10.5-12 4-ply Monitor K389 (front) K500 (rear)
SEATING CAPACITY	Two persons
AVAILABLE MODEL COLORS	Glacier Metallic: Jasper, Carbon, Aqua Blue, Noble Orange, Evergreen
AVAILABLE SEAT COLORS	Black
AVAILABLE SUN TOP COLORS	Black
WARRANTY	Standard 2-year limited vehicle warranty

#### ENGINE / DRIVE TRAIN

ENGINE TYPE	Yamaha built 402cc, Low Emission Single Cylinder 60deg Incline OHV
LUBRICATION SYSTEM	Splash-style positive oil lubrication
OIL CAPACITY	1.16 U.S. quart (1.1 liter, 1100cc), Yamalube® 10W-30
AIR CLEANER	Two-stage, urethane-foam pre-cleaner, and high-capacity pleated paper cartridge
COOLING SYSTEM	Forced air
FUEL SYSTEM	Electronic fuel injection
STARTING SYSTEM	Starter generator with pedal start system
GROSS HORSEPOWER	3600 rpm (14.25 hp)

#### CHASSIS

CHASSIS	
FRAME	HybriCore <sup>™</sup> Chassis features a robotic welded automotive ladder-style steel frame protected with a multi-step full-immersion phosphate treatment, electro-deposition epoxy-based coating, and an electrostatic applied polyester/urethane powder topcoat
BODY	Custom-formulated thermoplastic olefin painted with a two-part top coat of high-luster automotive-grade polyurethane
STEERING	Self-compensating double reduction helical rack-and-pinion
FRONT SUSPENSION	Tru-Trak II™ fully independent automotive-style strut suspension
REAR SUSPENSION	Unit swing arm with DUAL RATE coil springs over hydraulic shock absorbers
BRAKES	Self-adjusting mechanical, rear wheel drum brakes
CARGO BED MAX LOAD	300 lb
ROLLING TRAILER MAX WEIGHT	800 lb
MAX TONGUE WEIGHT	100 lb
VEHICLE RATED CAPACITY (PASSENGER(S), CARGO, SUN TOP, ACCESSORIES AND TORQUE)	700 lb
CARGO BED DIMENSIONS	32.8" L x 45.9" W x 11.9" H

### **UMAX TWO RALLY EFI**

#### DIMENSIONS

OVERALL LENGTH	122.6 in (311.3 cm)
OVERALL HEIGHT (NO SUN TOP)	50.70 in (128.8cm)
OVERALL HEIGHT (WITH SUN TOP)	74.02 in (188cm)
OVERALL WIDTH	53.54 in (136cm)
WHEELBASE	77.3 in (196.3 cm)
FRONT WHEEL TREAD	41.3 in (104.8 cm)
REAR WHEEL TREAD	41.3 in (104.8 cm)
MINIMUM GROUND CLEARANCE	6.0 in (15.2 cm)
DRY WEIGHT (WITH SUN TOP)	1070.3 lb (485.5 kg)

#### GENERAL

FUEL TANK CAPACITY	5.2 US GAL (20 LITERS)
TIRE SIZE	23x10.5-12 4-ply Monitor K389 (front) K500 (rear)
SEATING CAPACITY	Two persons
AVAILABLE MODEL COLORS	Glacier Metallic: Jasper, Carbon, Aqua Blue, Noble Orange, Evergreen
AVAILABLE SEAT COLORS	Black
AVAILABLE SUN TOP COLORS	Black
WARRANTY	Standard 2-year limited vehicle warranty

#### ENGINE / DRIVE TRAIN

ENGINE TYPE	Yamaha built 402cc, Low Emission Single Cylinder 60deg Incline OHV
LUBRICATION SYSTEM	Splash-style positive oil lubrication
OIL CAPACITY	1.16 U.S. quart (1.1 liter, 1100cc), Yamalube® 10W-30
AIR CLEANER	Two-stage, urethane-foam pre-cleaner, and high-capacity pleated paper cartridge
COOLING SYSTEM	Forced air
FUEL SYSTEM	Electronic fuel injection
STARTING SYSTEM	Starter generator with pedal start system
GROSS HORSEPOWER	3600 rpm (14.25 hp)

#### CHASSIS

LHASSIS	
FRAME	HybriCore <sup>™</sup> Chassis features a robotic welded automotive ladder-style steel frame protected with a multi-step full-immersion phosphate treatment, electro-deposition epoxy-based coating, and an electrostatic applied polyester/urethane powder topcoat
BODY	Custom-formulated thermoplastic olefin painted with a two-part top coat of high-luster automotive-grade polyurethane
STEERING	Self-compensating double reduction helical rack-and-pinion
FRONT SUSPENSION	Tru-Trak II™ fully independent automotive-style strut suspension
REAR SUSPENSION	Unit swing arm with DUAL RATE coil springs over hydraulic shock absorbers
BRAKES	Self-adjusting mechanical, front and rear wheel drum brakes
CARGO BED MAX LOAD	800 lb
ROLLING TRAILER MAX WEIGHT	1,500 lb
MAX TONGUE WEIGHT	150 lb
VEHICLE RATED CAPACITY (PASSENGER(S), CARGO, SUN TOP, ACCESSORIES AND TORQUE)	1,200 lb
CARGO BED DIMENSIONS	41.1" L x 45.9" W x 11.9" H

#### UMAX TWO RALLY AC

#### DIMENSIONS

DIMENSIONS	
OVERALL LENGTH	122.6 in (311.3 cm)
OVERALL HEIGHT (NO SUN TOP)	50.70 in (128.8cm)
OVERALL HEIGHT (WITH SUN TOP)	74.02 in (188cm)
OVERALL WIDTH	53.54 in (136cm)
WHEELBASE	77.3 in (196.3 cm)
FRONT WHEEL TREAD	41.3 in (104.8 cm)
REAR WHEEL TREAD	41.3 in (104.8 cm)
MINIMUM GROUND CLEARANCE	6.0 in (15.2cm)
DRY WEIGHT (WITH SUN TOP)	984.4 lb (446.5 kg)

#### GENERAL

TIRE SIZE	23x10.5-12 4-ply Monitor K389 (front) K500 (rear)
SEATING CAPACITY	Two persons
AVAILABLE MODEL COLORS	Glacier Metallic: Jasper, Carbon, Aqua Blue, Noble Orange, Evergreen
AVAILABLE SEAT COLORS	Black
AVAILABLE SUN TOP COLORS	Black
WARRANTY	Standard 2-year limited vehicle warranty

#### ENGINE / DRIVE TRAIN

MOTOR	48-volt AC
OUTPUT RATING	6.7 hp (5.0 kW)
MOTOR CONTROL UNIT	NEOS 350 amp AC controller by Toyota Industries Corporation
BATTERIES	Eight 6-volt Trojan T-105 Batteries
CHASSIS	
FRAME	HybriCore <sup>™</sup> Chassis features a robotic welded automotive ladder-style steel frame protected with a multi-step full-immersion phosphate treatment, electro-deposition epoxy-based coating, and an electrostatic applied polyester/urethane powder topcoat
BODY	Custom-formulated thermoplastic olefin painted with a two-part top coat of high-luster automotive-grade polyurethane
STEERING	Self-compensating double reduction helical rack-and-pinion
FRONT SUSPENSION	Tru-Trak II™ fully independent automotive-style strut suspension
REAR SUSPENSION	Unit swing arm with DUAL RATE coil springs over hydraulic shock absorbers
BRAKES	Self-adjusting mechanical, front and rear wheel drum brakes
CARGO BED MAX LOAD	800 lb
ROLLING TRAILER MAX WEIGHT	1,500 lb
MAX TONGUE WEIGHT	150 lb
VEHICLE RATED CAPACITY (PASSENGER(S), CARGO, SUN TOP, ACCESSORIES AND TORQUE)	1,200 lb
CARGO BED DIMENSIONS	41.1" L x 45.9" W x 11.9" H
PERFORMANCE	
MAX FORWARD SPEED	19.5 mph (31.4 km/h)
MAX REVERSE SPEED	6.2 mph (10 km/h)
MINIMUM TURNING RADIUS	3.98m

### UMAX RALLY<sup>2+2</sup> EFI

#### DIMENSIONS

OVERALL LENGTH	134.37 in (341.3cm)
OVERALL HEIGHT (NO SUN TOP)	57.48 in (146cm)
OVERALL HEIGHT (WITH SUN TOP)	77.20 in (196.1cm)
OVERALL WIDTH	53.54 in (136cm)
WHEELBASE	77.28 in (196.3cm)
FRONT WHEEL TREAD	41.26 in (104.8cm)
REAR WHEEL TREAD	41.26 in (104.8cm)
MINIMUM GROUND CLEARANCE	5.94 in (15.1cm)
DRY WEIGHT (WITH SUN TOP)	1321 lb (599 kg)

#### GENERAL

FUEL TANK CAPACITY	5.2 US GAL (20 LITERS)
TIRE SIZE	23x10.5-12 4-ply Monitor K389 (front) K500 (rear)
SEATING CAPACITY	Four persons
AVAILABLE MODEL COLORS	Glacier Metallic: Jasper, Carbon, Aqua Blue, Noble Orange, Evergreen
AVAILABLE SEAT COLORS	Black
AVAILABLE SUNTOP COLORS	Black
WARRANTY	Standard 2-year limited vehicle warranty

#### ENGINE / DRIVE TRAIN

ENGINE TYPE	Yamaha built 402cc, Low Emission Single Cylinder 60° Incline OHV
LUBRICATION SYSTEM	Splash-style positive oil lubrication
OIL CAPACITY	1.16 U.S. quart (1.1 liter, 1100cc), Yamalube® 10W-30
AIR CLEANER	Two-stage, urethane-foam pre-cleaner, and high-capacity pleated paper cartridge
COOLING SYSTEM	Forced air
FUEL SYSTEM	Electronic fuel injection
STARTING SYSTEM	Starter generator with pedal start system
HORSEPOWER	3600 rpm (12.67 hp)

#### CHASSIS

CHASSIS	
FRAME	HybriCore <sup>™</sup> Chassis features a robotic welded automotive ladder-style steel frame protected with a multi-step full-immersion phosphate treatment, electro-deposition epoxy-based coating, and an electrostatic applied polyester/urethane powder topcoat
BODY	Custom-formulated thermoplastic olefin painted with a two-part top coat of high-luster automotive-grade polyurethane
STEERING	Self-compensating double reduction helical rack-and-pinion
FRONT SUSPENSION	Tru-Trak II™ fully independent automotive-style strut suspension
REAR SUSPENSION	Unit swing arm with DUAL RATE coil springs over hydraulic shock absorbers
BRAKES	Mechanical, 4-wheel drum
FLIP-SEAT CARGO MAX LOAD	250 lb
MAXIMUM COMBINED LOAD WITH TWO PASSENGERS AND CARGO	400 lb
VEHICLE RATED CAPACITY	1,000 lb

#### PERFORMANCE

MAX FORWARD SPEED	15 mph (24.1 km/h)
MAX REVERSE SPEED	15 mph (24.1 km/h)
MINIMUM TURNING RADIUS	3.98m
G.V.W.	2,717 lb

#### UMAX RALLY<sup>2+2</sup> AC

#### DIMENSIONS

OVERALL LENGTH	134.37 in (341.3 cm)
OVERALL HEIGHT (NO SUN TOP)	57.48 in (146cm)
OVERALL HEIGHT (WITH SUN TOP)	77.20 in (196.1cm)
OVERALL WIDTH	53.54 in (136cm)
WHEELBASE	77.28 in (196.3cm)
FRONT WHEEL TREAD	41.26 in (104.8cm)
REAR WHEEL TREAD	41.26 in (104.8cm)
MINIMUM GROUND CLEARANCE	5.98 in (15.2cm)
DRY WEIGHT (WITH SUN TOP)	1212 lb (550 kg)

#### GENERAL

TIRE SIZE	23x10.5-12 4-ply Monitor K389 (front) K500 (rear)
SEATING CAPACITY	Four persons
AVAILABLE MODEL COLORS	Glacier Metallic: Jasper, Carbon, Aqua Blue, Noble Orange, Evergreen
AVAILABLE SEAT COLORS	Black
AVAILABLE SUNTOP COLORS	Black
WARRANTY	Standard 2-year limited vehicle warranty

#### ENGINE / DRIVE TRAIN

MOTOR	48-volt AC
OUTPUT RATING	6.7 hp (5.0 kW)
MOTOR CONTROL UNIT	NEOS 350 amp AC controller by Toyota Industries Corporation
BATTERIES	Standard: Eight 6-volt Trojan T-105 Batteries

#### CHASSIS HybriCore<sup>™</sup> Chassis features a robotic welded automotive ladder-style steel frame protected with a multi-step full-immersion phosphate treatment, electro-deposition epoxy-based coating, and an electrostatic applied polyester/urethane powder FRAME topcoat Custom-formulated thermoplastic olefin painted with a two-part top coat of high-luster automotive-grade polyurethane BODY Self-compensating double reduction helical STEERING rack-and-pinion Tru-Trak II™ fully independent automotive-style FRONT SUSPENSION strut suspension Unit swing arm with DUAL RATE coil springs over hydraulic shock absorbers REAR SUSPENSION BRAKES Mechanical, 4-wheel drum FLIP-SEAT CARGO MAX LOAD 250 lb 1,200 lb ROLLING TRAILER MAX WEIGHT MAXIMUM COMBINED LOAD WITH TWO PASSANGERS AND CARGO 400 lb VEHICLE RATED CAPACITY 1,000 lb 41.1" L x 45.9" W x 11.9" H CARGO BED DIMENSIONS

PERFORMANCE	
MAX FORWARD SPEED	15 mph (24.1 km/h)
MAX REVERSE SPEED	6.2 mph (10 km/h)
MINIMUM TURNING RADIUS	3.98m
G.V.W.	2,718 lb



#### DIMENSIONS

5 in (136cm) 8 in (124cm)
0 in (249cm)
6 in (88cm)
2 in (97cm)
in (15cm)
lkg
4 in (34cm)

#### GENERAL

FUEL TANK CAPACITY	22 liters (5.8 gallons)
TIRE SIZE	205/65-10 4-PLY
SEATING CAPACITY	Two persons
AVAILABLE MODEL COLORS	Glacier
AVAILABLE SEAT COLORS	Standard: Black Optional: Stone
AVAILABLE SUNTOP COLORS	Standard: Black
WARRANTY	Standard 2-year limited vehicle warranty

#### ENGINE

TYPE OF ENGINE	Yamaha-built 357cc, low-emission single cylinder 60° incline OHV
LUBRICATION SYSTEM	Splash-style positive oil lubrication
OIL CAPACITY (L)	1 U.S. quart (1 Liter, 1000cc)
TYPE OF AIR CLEANER	Two-stage, urethane-foam pre-cleaner, and high- capacity pleated paper cartridge
COOLING SYSTEM	Forced Air
FUEL SYSTEM	Electronic Fuel Injection
STARTING SYSTEM	Starter Generator with pedal start

#### CHASSIS

FRAME	HybriCore <sup>™</sup> Chassis features a robotic welded automotive ladder-style steel frame protected with a multi-step full-immersion phosphate treatment, electro-deposition epoxy-based coating, and an electrostatic applied polyester/urethane powder topcoat
BODY	Mold-in Polypropylene for Glacier Color
STEERING	Self-compensating double reduction helical rack- and-pinion
FRONT SUSPENSION	Tru-Trak II™ fully independent automotive-style strut suspension
REAR SUSPENSION	Fully independent automotive-style strut suspension
BRAKE SYSTEM (MAIN)	Self-adjusting mechanical, rear wheel drum brakes
BUMPERS	Front 5 mph energy-absorbing bumper

#### CARGO BED SIZE

LENGTH	70 in (177.9cm)
WIDTH	47.0 in (119.4cm)
HEIGHT	7.8 in (20.0cm)
CARGO BED CAPACITY	800 lb

#### PERFORMANCE

 MAXIMUM SPEED
 19 mph (30.5km/h)

 MINIMUM TURNING RADIUS
 14.4 ft (4.4m)



#### DRIVE<sup>2</sup> SUPER HAULER AC

#### DIMENSIONS

OVERALL LENGTH	142.9 in (363cm)
OVERALL WIDTH	53.5 in (136cm)
OVERALL HEIGHT (NO SUN TOP)	48.4 in (123cm)
WHEEL BASE	98.0 in (249cm)
TREAD (FRONT)	34.6 in (88cm)
TREAD (REAR)	38.2 in (97cm)
MINIMUM GROUND CLEARANCE	5.5 in (14cm)
WEIGHT WITH SUN TOP AND TROJAN T-875 BATTERIES	593.5kg
FLOOR BOARD HEIGHT	13.0 in (33cm)

#### GENERAL

TIRE SIZE	205/65-10 4-PLY
SEATING CAPACITY	Two persons
AVAILABLE MODEL COLORS	Glacier
AVAILABLE SEAT COLORS	Standard: Black Optional: Stone
AVAILABLE SUNTOP COLORS	Standard: Black
WARRANTY	Standard 2-year limited vehicle warranty

#### MOTOR / DRIVE TRAIN / POWER SUPPLY

MOTOR	48-Volt AC
OUTPUT RATING	6.7 hp (5.0 kW)
MOTOR CONTROL UNIT	NEOS 350 amp AC controller by Toyota Industries Corporation
BATTERIES	Standard: Six 8-volt Trojan T-875 Batteries, Optional: Eight 6-volt Trojan T-105 Batteries

#### CHASSIS

FRAME	HybriCore <sup>™</sup> Chassis features a robotic welded automotive ladder-style steel frame protected with a multi-step full-immersion phosphate treatment, electro-deposition epoxy-based coating, and an electrostatic applied polyester/urethane powder topcoat
BODY	Mold-in Polypropylene for Glacier Color
STEERING	Self-compensating double reduction helical rack- and-pinion
FRONT SUSPENSION	Tru-Trak II ™ fully independent automotive-style strut suspension
REAR SUSPENSION	Unit swing arm with coil springs over hydraulic shock absorbers
BRAKES	Self-adjusting mechanical, rear wheel drum brakes
BUMPERS	Front 5 mph energy-absorbing bumper

#### CARGO BED SIZE

LENGTH	46.4 in (177.9cm)
WIDTH	47.0 in (119.4cm)
HEIGHT	7.8 in (20.0cm)
CARGO BED CAPACITY	800 lb

#### PERFORMANCE

MAXIMUM SPEED	19 mph (30.5km/h)
MINIMUM TURNING RADIUS	14.4 ft (4.4m)

#### DRIVE<sup>2</sup> CONCIERGE 4 QUIETECH EFI

#### DIMENSIONS

OVERALL LENGTH	127.2 in (323cm)
OVERALL WIDTH	47.2 in (120cm)
OVERALL HEIGHT (NO SUN TOP)	48.8 in (124cm)
WHEEL BASE	98.0 in (249cm)
TREAD (FRONT)	34.6 in (88cm)
TREAD (REAR)	38.2 in (97cm)
MINIMUM GROUND CLEARANCE	5.9 in (15cm)
DRY WEIGHT WITH SUN TOP	441.6kg
FLOOR BOARD HEIGHT	13.4 in (34cm)

#### GENERAL

FUEL TANK CAPACITY	22 liters (5.8 gallons)
TIRE SIZE	205/65-10 4-PLY
SEATING CAPACITY	Four persons
AVAILABLE MODEL COLORS	Glacier Metallic: Bluestone, Moonstone, Onyx, Aqua Blue, Jasper Matte: Mica, Graphite, Atomic Flame
AVAILABLE SEAT COLORS	Standard: Stone Optional: Black
AVAILABLE SUN TOP COLORS	Stone, Black , White
WARRANTY	Standard 2-year limited vehicle warranty

#### ENGINE

TYPE OF ENGINE	Yamaha-built 357cc, low-emission single cylinder 60° incline OHV
LUBRICATION SYSTEM	Splash-style positive oil lubrication
OIL CAPACITY (L)	1 U.S. quart (1 Liter, 1000cc)
TYPE OF AIR CLEANER	Two-stage, urethane-foam pre-cleaner, and high- capacity pleated paper cartridge
COOLING SYSTEM	Forced Air
FUEL SYSTEM	Electronic Fuel Injection
STARTING SYSTEM	Starter Generator with pedal start

#### CHASSIS

FRAME	HybriCore™ Chassis features a robotic welded automotive ladder-style steel frame protected with a multi-step full-immersion phosphate treatment, electro-deposition epoxy-based coating, and an electrostatic applied polyester/ urethane powder topcoat
BODY	Mold-in Polypropylene for Glacier Color. Custom- formulated thermoplastic olefin painted with a two-part top coat of high-luster automotive- grade polyurethane
STEERING	Self-compensating double reduction helical rack-and-pinion
FRONT SUSPENSION	Tru-Trak II™ fully independent automotive-style strut suspension
REAR SUSPENSION	Fully independent automotive-style strut suspension
BRAKE SYSTEM (MAIN)	Self-adjusting mechanical, rear wheel drum brakes
BUMPERS	Front and rear 5 mph energy-absorbing bumpers

19 mph (31 km/h)

#### PERFORMANCE

MAXIMUM SPEED

MINIMUM TURNING RADIUS	14.4 ft (4.4m)

#### DRIVE<sup>2</sup> CONCIERGE 4 POWERTECH AC

#### DIMENSIONS

OVERALL LENGTH	127.2 in (323cm)
OVERALL WIDTH	47.2 in (120cm)
OVERALL HEIGHT (NO SUN TOP)	48.4 in (123cm)
WHEEL BASE	98.0 in (249cm)
TREAD (FRONT)	34.6 in (88cm)
TREAD (REAR)	38.2 in (97cm)
MINIMUM GROUND CLEARANCE	5.5 in (14cm)
WEIGHT WITH SUN TOP AND TROJAN T-875 BATTERIES	392.6 kg
FLOOR BOARD HEIGHT	13.0 in (33 cm)

#### GENERAL

TIRE SIZE	205/65-10 4-PLY
SEATING CAPACITY	Four persons
AVAILABLE MODEL COLORS	Glacier Metallic: Bluestone, Moonstone, Onyx, Aqua Blue, Jasper Matte: Mica, Graphite, Atomic Flame
AVAILABLE SEAT COLORS	Standard: Stone Optional: Black
AVAILABLE SUN TOP COLORS	Stone, Black , White
WARRANTY	Standard 2-year limited vehicle warranty

#### MOTOR / DRIVE TRAIN / POWER SUPPLY

MOTOR	48-Volt AC
OUTPUT RATING	6.7 hp (5.0 kW)
MOTOR CONTROL UNIT	NEOS 350 amp AC controller by Toyota Industries Corporation
BATTERIES	Standard: Six 8-volt Trojan T-875 Batteries, Optional: Eight 6-volt Trojan T-105 Batteries

#### CHASSIS

Р

FRAME	HybriCore™ Chassis features a robotic welded automotive ladder-style steel frame protected with a multi-step full-immersion phosphate treatment, electro-deposition epoxy-based coating, and an electrostatic applied polyester/ urethane powder topcoat
BODY	Mold-in Polypropylene for Glacier Color. Custom- formulated thermoplastic olefin painted with a two-part top coat of high-luster automotive- grade polyurethane
STEERING	Self-compensating double reduction helical rack-and-pinion
FRONT SUSPENSION	Tru-Trak II™ fully independent automotive-style strut suspension
REAR SUSPENSION	Unit swing arm with coil springs over hydraulic shock absorbers
BRAKES	Self-adjusting mechanical, rear wheel drum brakes
BUMPERS	Front and rear 5 mph energy-absorbing bumpers
PERFORMANCE	
MAXIMUM SPEED	19 mph (31 km/h)

MINIMUM TURNING RADIUS 14.4 ft (4.4m)

#### DRIVE<sup>2</sup> CONCIERGE 6 QUIETECH EFI

#### DIMENSIONS

OVERALL LENGTH	161.0 in (409cm)
OVERALL WIDTH	47.3 in (120cm)
OVERALL HEIGHT (NO SUN TOP)	48.8 in (124cm)
WHEEL BASE	131.9 in (335cm)
TREAD (FRONT)	34.6 in (88cm)
TREAD (REAR)	38.2 in (97cm)
MINIMUM GROUND CLEARANCE	5.9 in (15cm)
DRY WEIGHT WITH SUN TOP	523.6kg
FLOOR BOARD HEIGHT	13.4 in (34cm)

#### GENERAL

FUEL TANK CAPACITY	22 liters (5.8 gallons)
TIRE SIZE	205/65-10 4-PLY
SEATING CAPACITY	Six persons
AVAILABLE MODEL COLORS	Glacier Metallic: Bluestone, Moonstone, Onyx, Aqua Blue, Jasper Matte: Mica, Graphite, Atomic Flame
AVAILABLE SEAT COLORS	Standard: Stone Optional: Black
AVAILABLE SUN TOP COLORS	Stone, Black , White
WARRANTY	Standard 2-year limited vehicle warranty

#### ENGINE

TYPE OF ENGINE	Yamaha-built 357cc, low-emission single cylinder 60° incline OHV
LUBRICATION SYSTEM	Splash-style positive oil lubrication
OIL CAPACITY (L)	1 U.S. quart (1 Liter, 1000cc)
TYPE OF AIR CLEANER	Two-stage, urethane-foam pre-cleaner, and high- capacity pleated paper cartridge
COOLING SYSTEM	Forced Air
FUEL SYSTEM	Electronic Fuel Injection
STARTING SYSTEM	Starter Generator with pedal start

#### CHASSIS

FRAME	HybriCore <sup>™</sup> Chassis features a robotic welded automotive ladder-style steel frame protected with a multi-step full-immersion phosphate treatment, electro-deposition epoxy-based coating, and an electrostatic applied polyester/ urethane powder topcoat
BODY	Mold-in Polypropylene for Glacier Color. Custom- formulated thermoplastic olefin painted with a two-part top coat of high-luster automotive-grade polyurethane
STEERING	Self-compensating double reduction helical rack-and-pinion
FRONT SUSPENSION	Tru-Trak II™ fully independent automotive-style strut suspension
REAR SUSPENSION	Fully independent automotive-style strut suspension
BRAKE SYSTEM (MAIN)	Self-adjusting mechanical, rear wheel drum brakes
BUMPERS	Front and rear 5 mph energy-absorbing bumpers

#### PERFORMANCE

MAXIMUM SPEED	19 mph (31 km/h)
MINIMUM TURNING RADIUS	18.7 ft (5.7m)

This document contains many of the valuable trademarks and service marks owned and used by Yamaha throughout the world. The document may also contain references to other company, brand, and product names that may be the trademarks/service marks of their respective owners. Unless noted otherwise, these company, brand, and product names are used herein for identification purposes only, and reference to any names, marks, products, or services of third parties do not constitute or imply endorsement, sponsorship, or recommendation of the third party or the product or services.

#### DRIVE<sup>2</sup> CONCIERGE 6 POWERTECH AC

#### DIMENSIONS

OVERALL LENGTH	161.0 in (409cm)
OVERALL WIDTH	47.2 in (120cm)
OVERALL HEIGHT (NO SUN TOP)	48.4 in (123cm)
WHEEL BASE	131.9 in (335cm)
TREAD (FRONT)	34.6 in (88cm)
TREAD (REAR)	38.2 in (97cm)
MINIMUM GROUND CLEARANCE	5.5 in (14cm)
WEIGHT WITH SUN TOP AND TROJAN T-875 BATTERIES	456.5 kg
FLOOR BOARD HEIGHT	13.0 in (33cm)

#### GENERAL

TIRE SIZE	205/65-10 4-PLY
SEATING CAPACITY	Six persons
AVAILABLE MODEL COLORS	Glacier Metallic: Bluestone, Moonstone, Onyx, Aqua Blue, Jasper Matte: Mica, Graphite, Atomic Flame
AVAILABLE SEAT COLORS	Standard: Stone   Optional: Black
AVAILABLE SUN TOP COLORS	Stone, Black , White
WARRANTY	Standard 2-year limited vehicle warranty

#### MOTOR / DRIVE TRAIN / POWER SUPPLY

MOTOR	48-Volt AC
OUTPUT RATING	6.7 hp (5.0 kW)
MOTOR CONTROL UNIT	NEOS 350 amp AC controller by Toyota Industries Corporation
BATTERIES	Standard: Six 8-volt Trojan T-875 Batteries, Optional: Eight 6-volt Trojan T-105 Batteries

#### CHASSIS

FRAME	HybriCore <sup>™</sup> Chassis features a robotic welded automotive ladder-style steel frame protected with a multi-step full-immersion phosphate treatment, electro-deposition epoxy-based coating, and an electrostatic applied polyester/ urethane powder topcoat
BODY	Mold-in Polypropylene for Glacier Color. Custom- formulated thermoplastic olefin painted with a two-part top coat of high-luster automotive-grade polyurethane
STEERING	Self-compensating double reduction helical rack-and-pinion
FRONT SUSPENSION	Tru-Trak II™ fully independent automotive-style strut suspension
REAR SUSPENSION	Unit swing arm with coil springs over hydraulic shock absorbers
BRAKES	Self-adjusting mechanical, rear wheel drum brakes
BUMPERS	Front and rear 5 mph energy-absorbing bumpers
PERFORMANCE	

#### 19 mph (31 km/h) MAXIMUM SPEED MINIMUM TURNING RADIUS 18.7 ft (5.7m)





1270 Chastain Road NW, Kennesaw, Georgia 30144 1.866.747.4027 | YamahaGolfCar.com



LIT-16020-00-02